## 成田空港バス乗り場へ



- 1. In Narita Airport, each terminal has the bus stop for Tsukuba. Find the one at your arrival terminal as seeing the direction followed.
- 2. Before standing in a waiting line at the bus stop, get your ticket first at ticket counter. It costs 2,300yen one way (Dec, 2019). Driver will ask you the ticket when you get into the bus.
- 3. Schedule panel above the ticket counter desk shows you the schedule, or see the site, <a href="https://www.narita-airport.jp/en/access/bus">https://www.narita-airport.jp/en/access/bus</a>
- 4. Call or send a message to your host-researcher to notify what bus you are going to ride on at what time.
- 5. It generally takes about one hour from Narita Airport to Tsukuba Center (bus terminal).

Narita Airport
To
Tsukuba Center

то Bus Stop at

#### ターミナル1

#### Terminal 1









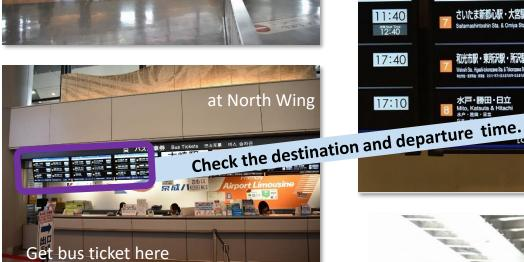
You will find ATM machines, prepaid SIMs, and cell phone rental shops at Visitor Service Center between North Wing and South Wing.



Arrival Lobby



Ticket Counter (Keisei)







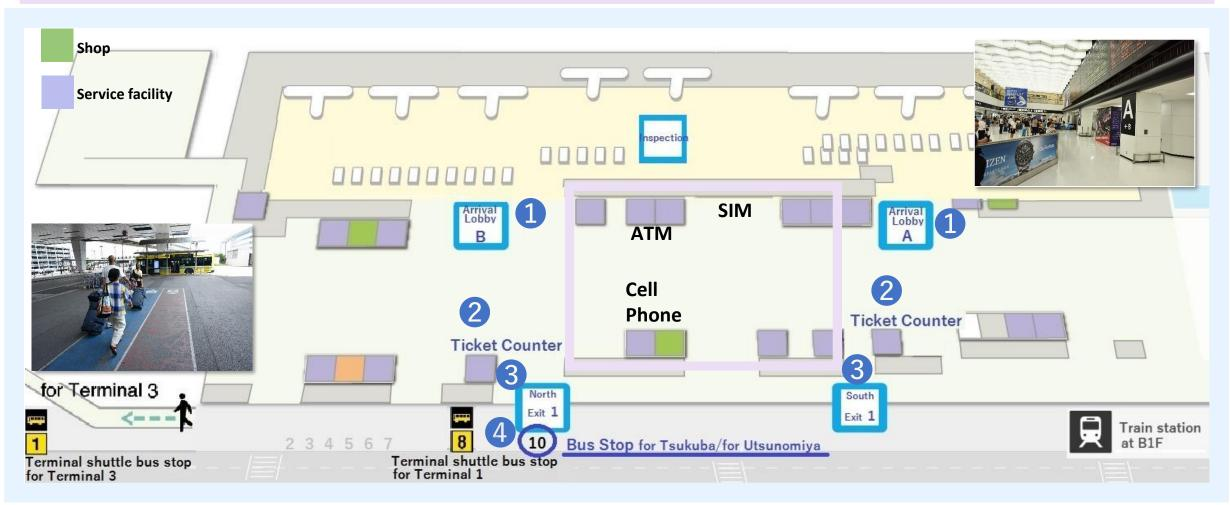




# ターミナル2

## **Terminal 2**











2 Ticket Counter (Keisei)









# ターミナル3

Narita

### **Terminal 3**







Restaurant



**Shop** 

2

1F

3

13

14 15

4

5

6

7



**Service facility** 

You will find cafes, currency exchange, ATM machines, and prepaid SIMs on your route to exit of Terminal 3.

2F

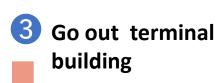























Expwy. Bus 8



# 成田空港からつくばセンターへのルート

## Route to Tsukuba Center (bus terminal) from Narita Airport











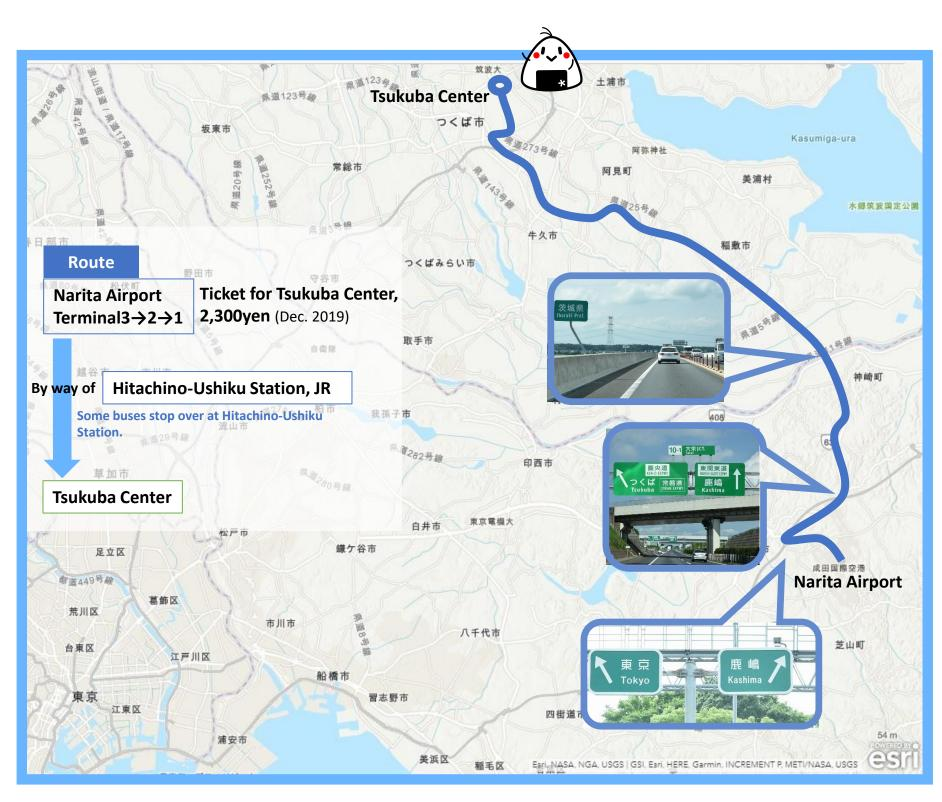
To Higashi-Kanto Express Road

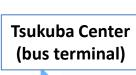


Some buses leave express road at Ushiku-Ami IC to stop over Hitachino-Ushiku Station.











You will be picked up here, or transfer to Tsuku-bus for Nohrin Danchi, or walk to JST Residence Hall.